## **Environmental Disclosure Information – Quarterly Comparisons**

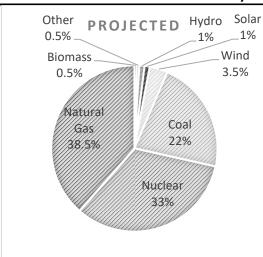
Renaissance Power and Gas, Inc.

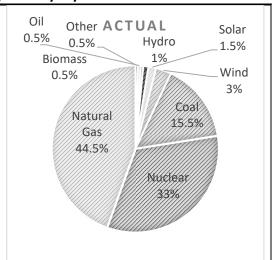
### **Projected Data for the 2023 Calendar Year**

Actual Data for the Period 01/01/23 to 9/30/23

# Generation Resource

Mix A comparison
between the
sources of
generation
projected to be
used to generate
this product and
the actual
resources used
during this period.





# Environmental Characteristics-

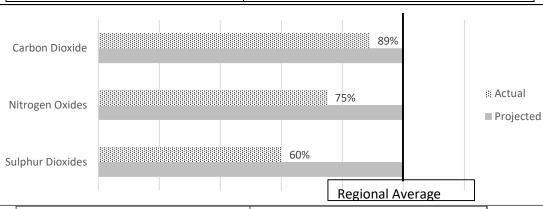
A description of the characteristics associated with each possible generation resource.

Biomass Power	Air Emissions and Solid Waste
Coal Power	Air Emissions and Solid Waste
Hydro Power	Wildlife Impacts
Natural Gas Power	Air Emissions and Solid Waste
Nuclear Power	Radioactive Waste
Oil Power	Air Emissions and Solid Waste
Other Sources	Unknown Impacts
Solar Power	No Significant Impacts
Unknown Purchased Resources	Unknown Impacts
Wind Power	Wildlife Impacts

#### Product-specific projected and actual air emissions for this period compared to the regional average air

emissions.

Air Emissions -



Radioactive	
Waste –	
Radioactive waste	
associated with	
the product.	

Туре:	Quantity:	
High-Level Radioactive Waste	Unknown	Lbs./1,000 kWh
Low-Level Radioactive Waste	Unknown	Ft³/1,000 kWh

With in-depth analysis, the environmental characteristics of any form of electric generation will reveal benefits as well as costs. For further information, contact Renaissance Power & Gas, Inc. at www.renaissancepowerandgas.com or by phone at (888) 811-0877. \*Renaissance Power & Gas, Inc. served a carbon-neutral product, offsetting all carbon associated with a customer's monthly usage through the purchase of carbon credits.